

SSB SBLV 17-12i (12V 17AH)

Nominal Voltage	12V			
Nominal Capacity (20hr / 20°C / 1.75 V/C)	17.0AH			
(2011 / 20 0 / 1.73 0/0)	20 hour rate (0.85A, 10.5V)	17.0Ah		
	10 hour rate (1.68A, 10.5V)	16.8Ał		
	5 hour rate (3.09A, 10.5V)	15.45AI		
	1 hour rate (11.8A, 9.6V)	11.8AI		
Internal Resistance	Fully Charged battery 68°F(20°C)	≤16.5 mOhms		
Self-Discharge	3% of capacity declined per month at 20°C (average)			
	SSB series batteries may be stored for up to 6 months at 68°F(20°C) and then a freshening charge is required. For higher temperatures the time interval will be shorter.			
Dimension	Length (mm / inch)	181 / 7.13		
	Width (mm / inch)	77 / 3.03		
	Height (mm / inch	167 / 6.57		
	Total Height (mm / inch)	167 / 6.57		
Approx. Weight (Kg / Ibs)	5.3 / 11.7			
Operating Temperature Range (temporarily – see our manual)	Discharge : -20~50°C Charge : -10~50°C Storage : -20~50°C			
Max. Discharge Current 68°F(20°C)	255A(5s)			
Short Circuit Current	850A			
	Cycle use	2.30-2.35VPC		
Charge Methods:	Maximum charging current	6.8A		
Constant Voltage Charge 68°F(20°C)	Temperature compensation	-30mV/°C		
001(200)	Standby use	2.23-2.30VPC		
	Temperature compensation	-20mV/°C		



Applications

- Absorbent Glass Mat (AGM) technology for efficient gas recombination of up to 99% and freedom from electrolyte maintenance or water adding.
- Not restricted for air transport-complies ٠ with IATA/ICAO Special Provision A67.
- UL-recognized component. ٠
- Can be mounted in any orientation. ٠
- Computer designed lead, calcium tin ٠ alloy grid for high power density.
- Long service life, float or cyclic ٠ applications.
- Maintenance-free operation. ٠
- Low self discharge. ٠
- Case and cover available in both ٠ standard and flame retardant ABS.



°C

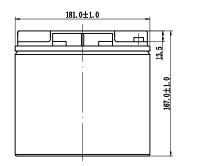
Comform to: IEC60896-21&22 and/or IEC61427

	Discharge Constant Current (Amperes at 68°F20°C)								
End Point Volts/Cell	5min	10min	15min	30min	1h	3h	5h	10h	20h
1.60V	64.9	44.1	34	19.8	11.8	4.57	3.09	1.78	0.89
1.65V	62.8	43	33.3	19.4	11.6	4.5	3.03	1.75	0.88
1.70V	60.5	41.9	32.6	18.9	11.4	4.42	2.97	1.72	0.87
1.75V	58.0	40.7	31.8	18.4	11.2	4.35	2.91	1.68	0.85
1.80V	55.3	39.4	30.9	17.9	10.9	4.27	2.84	1.65	0.84

	Discharge Constant Current (Watts at 68°F20°C)									
End Point Volts/Cell	5min	10min	15min	30min	45min	1h	2h	3h	5h	
1.60V	111	78.6	61.3	35.3	27.4	22.4	13.0	9.09	6.13	
1.65V	107	77.2	60.2	34.8	27.1	22.2	12.9	9.01	6.07	
1.70V	103	75.8	59.0	34.3	26.8	22.0	12.8	8.92	6.01	
1.75V	98.0	74.3	57.8	33.7	26.4	21.7	12.7	8.83	5.95	
1.80V	94.0	72.8	56.5	33.1	26.0	21.5	12.5	8.74	5.88	

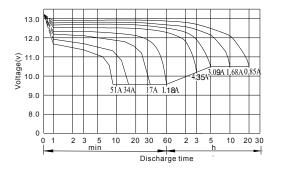


Dimensions

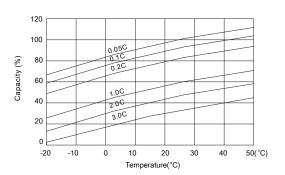


77.0±1.0 Ф

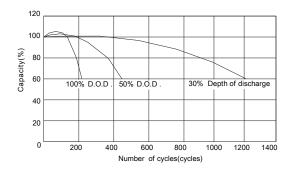
Discharge Characteristics

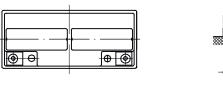


Temperature Effects in Relation to Battery Capacity

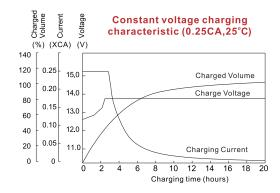


Cycle Life in Relation to Depth of Discharge

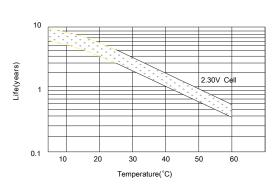




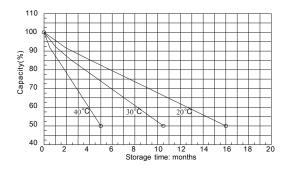
Float Charging Characteristics



Effect of Temperature on Long Term Float Life



Self Discharge Characteristics



A No supplementary charge required (Carry out supplementary charge before use if 100% capacity is required.)

Supplementary charge required before use.Optional charging way as below: 1.Charged for above 3 days at limted current 0.25CA and constant volatge 2.25V/cell. 2.Charged for above 20hours at limted current 0.25CA and constant volatge 2.45V/cell. 3.Charged for 8~10hours at limted current 0.05CA.

C Supplementary charge may often fail to recover the capacity. The battery should never be left standing till this is reached.



в